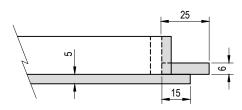
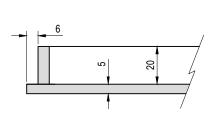


DETAIL A - FEMALE TONGUE SCALE 1:2

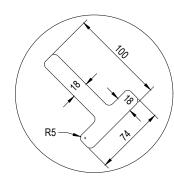


DETAIL B - MALE TONGUE SCALE 1:2

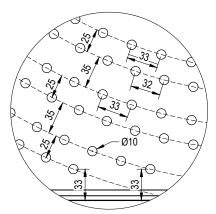
SET BACK 15mm ON FRONT EDGE ONLY. 6mm BACK ON ALL OTHER EDGES



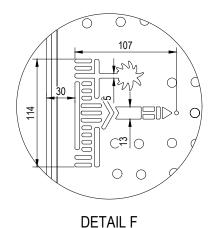
DETAIL C - SUPPORT BAR OFF SET SCALE 1:2



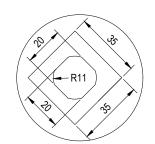
DETAIL D - TREE SPEAR CUT OUT DETAIL SCALE 1:4



DETAIL E SCALE 1:4



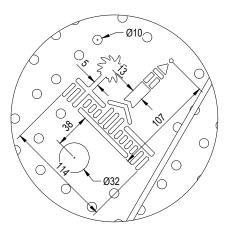
SCALE 1:4



DETAIL G - CAM LOCK PLATE DETAIL

MATERIAL: 3mm STEEL (2 PER TREE HALF)

SCALE 1:4



DETAIL H SCALE 1:4

GENERAL NOTES

. GRATE ASSUMED TO NOT HAVE NOMINATED LOAD CLASSIFICATION AS PER AS3996. CARE TO BE TAKEN TO MINIMISE VEHICLE TRAFFIC LOADING. WHERE GRATE IS TO BE SUBJECTED TO VEHICLE LOADING, INSTALL CLASS 'C' LOAD RATED GRATE (WITH SURFACE PATTERN AS SHOWN) AND FRAME AS DESIGNED AND REVIEWED BY A SUITABLY QUALIFIED RPEQ.

TREE GRATE CONSTRUCTION NOTES

- TC1. TREE GRATE TO BE HOT SPRAYED GALVANISED PRIOR TO POWDER COATING.
- TC2. ALL WELDS TO BE MINIMUM 20mm IN LENGTH. ALL CORNERS TO HAVE VERTICAL DOWN WELDS.
- TC3. ALL SPLATTER & SLAG TO BE REMOVED PRIOR TO GALVANISING.
- TC4. HOLES ARE NOT TO BE WELDED OVER.
- TC5. ALL STRUCTURAL WELDS TO AS1554.
- TC6. CENTRALISE CAM LOCK PLATE OVER 32Ø HOLE BEFORE WELDING IN PLACE 2 OF PER GRATE HALF.
- TC7. POWERCOAT COLOUR TO BE 'INTERPON D1000 SABLE BASS TEXTURE GN297A'

TREE GRATE HOLE SETOUT NOTES

- TH1. LINE OFF SETS ARE STAGGERED BETWEEN 25mm & 35mm. GRATE EDGE TO CENTRE HOLE DISTANCE IS 33mm.
- TH2. CENTRE TO CENTRE HOLE DISTANCE IS APPROXIMATELY 32mm.
- TH3. DIVIDE HOLES PER LINE BY AMOUNTS OF HOLES NOT BY SET DISTANCES TO ACHIEVE A MORE UNIFORM HOLE PATTERN.
- TH4. HOLES TO BE 10mmØ.

INSTALLATION NOTES

I1. REFER TO BSD-9008 'TREE PIT WITH GRATE' FOR SUPPORT FRAME AND INSTALLATION.

ISSUE	AMENDMENT	DRAWN DATE	CHK'D DATE	APPR'D DATE]
Α	Drawing Converted from UMS Series April 2014	APR '14	APR '14	APR '14]
В	Drawing Title Amended	FEB '16	JUL '16	JUL '16	Г
С	General Notes (Note 1) Added	MAR '19	APR '19	APR '19	
].
					Π

DRAWING AUTHORISED FOR PUBLICATION 1. CONDRIC SIGNATURE ON ORIGINAL 06/2012	DESIGN	Std Dwgs WG	DATE	OCT '13
ASSET ENGINEERING MANAGER	DRAWN	CPO - P&D	DATE	OCT '13
STRATEGIC ASSET MANAGEMENT DESIGN APPROVED	CHECKED	D. M	DATE	DEC '10
VICKI MARTIN SIGNATURE ON ORIGINAL 17/10/2011	DRAWING FILENAME	BSD-9071 (C) Tree grate - Details - Sheet 2 of 3.dwg		
PRINCIPAL OFFICER URBAN DESIGN UNIT	ASSOCIATED PLANS	SUPERSEDES UMS-519-2		



BRISBANE CITY COUNCIL	STANDARD	DRAWING
-----------------------	-----------------	----------------

TREE GRATE DETAILS SHEET 2 OF 3

_	DAILD DI	AIIIIO		
	SCALE NOT TO	SCALE		
	DWG No.			
	BSD-9071			
	ORIGINAL SIZE	REVISION		
	Α3	С		